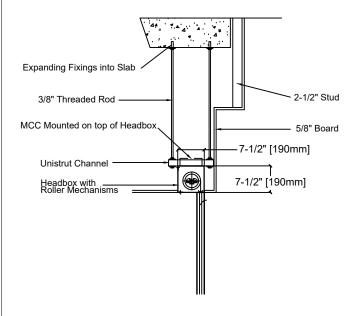
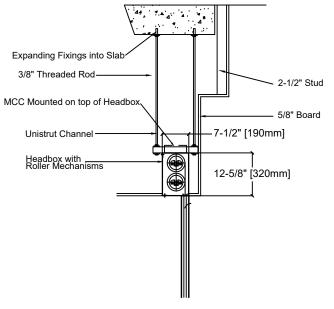
## HEADBOX FLUSH TO CEILING CONFIGURATION

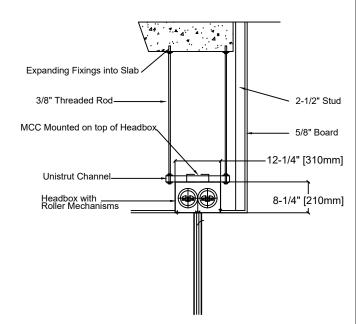
## SINGLE ROLLER LESS THAN 14' IN WIDTH



## MULTIPLE (OVER/UNDER) ROLLER MORE THAN 14' IN WIDTH



## MULTIPLE (SIDE BY SIDE) ROLLER MORE THAN 14' IN WIDTH



ALL HEADBOX SIZES SHOWN ARE FOR CURTAIN DROPS LESS THAN 9' 10". PLEASE SEE HEADBOX SIZING CHART FOR CURTAIN DROPS MORE THAN 9'10".



SCALE: 1"=1'0"